
Jobs and Occupations




Reading and matching activities



Let your students match pictures to definitions and then find the job name.

Jobs characteristics



40 labels




Writing activity



	Tab manuar
	Job name:
	Place of work:
	Work hours:
	Uniform?
Skills and qualities re	nguired for that lob:
Onno ara quantochio	197118
What I like about th	nis job:

One page for each of the 54 jobs, plus a blank one.

54 flashcards



Task cards and riddles

Name two jobs where communication is important.

Name two jobs where being curious is important.

00000000000000000

Name two jobs where patience is important.

Name two jobs where being fit is important.

24 cards

I drive a bus.

Who am I?

I serve food and drinks in a restaurant.

Who am I?

0000000000000

I design houses or buildings.

Who am I?

I serve in the army.
Who am I?

A little bit of grammar

Fill in the sentences using a / an or Ø when no article is needed.

I am doctor.

She is ___ architect.

You are ver aren't you?

They are ____ teachers.

She is nurse.

We are bus driver's

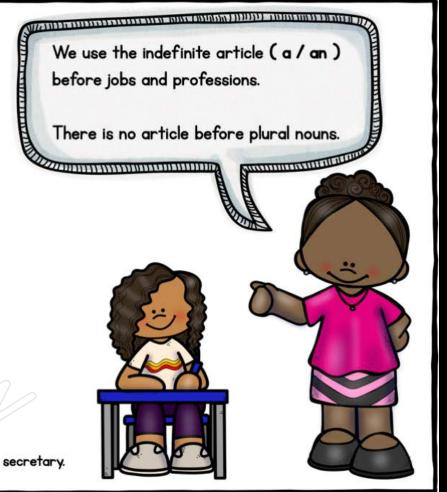
My brother is actor.

We are not lifeguards.


I want to be electrician.


My father is not waiter, he's chef.

She was air hostess but now, she is secretary.



Wordsearch





answer key included

Note to the teacher

Note to the teacher

This unit will help your students discover jobs and occupations, what they consist of and the qualities and skills required.

Group work

Print, cut and laminate each picture and definition. There are 54 jobs so it will take a while (but totally worth it in the endl).

Put 6 or 7 envelopes in front of you and put 7 to 9 pictures / definitions in each envelope. Your students will have to match each picture to its definition.

Then, in different envelopes, put the corresponding job names: your students will have to find the appropriate names for each job they worked on.

Indoors / outdoors / both ?

Your students will classify the jobs. They can simply put the name of the job under the corresponding label.

Skills and qualities

At this point, your students know what 6 to 7 jobs consists of. Here, they will see what qualities and skills are needed for each job.

I included 2 pages of the most common qualities that will help your students.

Note taking

It's important for your students to make notes of all their work, that's why I included a page for each job on which they will write all the information.

Because our students have to think about their future, they will have to give their own opinion about the job: what they like or don't like about it.

I included a flashcard for each job.

Each job has got its own number, from I to 54 to make it easier for you and your students.

Black and white







